



These fun robot rhyming mats are a fun way for kids to learn how to identify words that rhyme.

For more teaching resources visit my TPT store here.


Instructions

Print on cardstock or laminate for durability. Then cut the robot rhyming mats in half.
Point to the picture on the left side of the mat and say what it is. Then and ask the kids which words rhyme with it. For example, "Which word rhymes with cat? Cat, fan or cat, hat?".
Place a peg on the picture that rhymes.


Terms of Use


You are permitted to use these resources for your own classroom use. Please direct anyone to my site <u>www.fairypoppins.com</u> if they wish to have their own copies of this resources. You can show sample pictures of my resources on your classroom website or blog if you provide a link to my TPT store or website <u>www.fairypoppins.com</u> .Thanks.












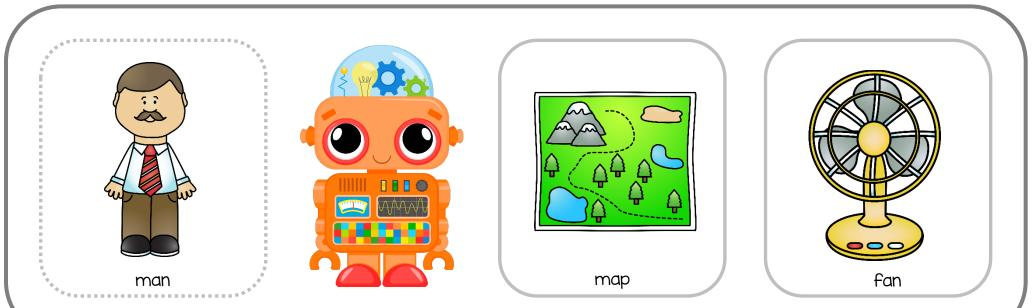








Place a peg on the picture that rhymes with bug.







Place a peg on the picture that rhymes with man.







Place a peg on the picture that rhymes with red.





Place a peg on the picture that rhymes with hen.











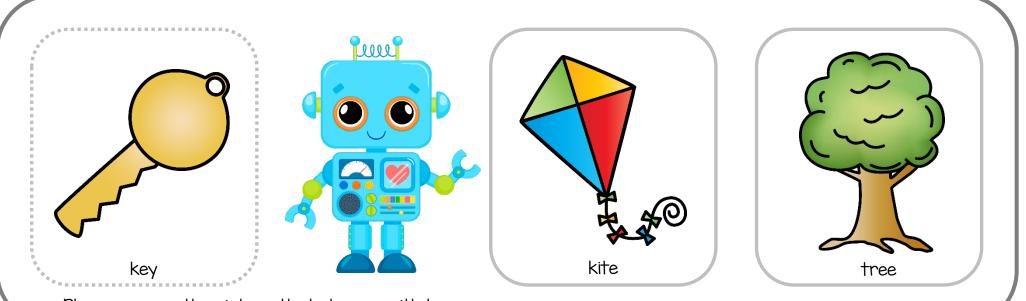
Place a peg on the picture that rhymes with tub.







Place a peg on the picture that rhymes with rose.





Place a peg on the picture that rhymes with key.





Place a peg on the picture that rhymes with sky.