
# Community Helpers Sort and Classify





#### Firefighter



Thank you so much for choosing these community helpers sort and classify mats. You may also like these sort and classify mats...

Available here.







Available here

Instructions

<u>Preparation:</u> Print and laminate the sorting mats and cards. Cut along the dotted lines of the sorting cards.

How to play: Place the mats on a table beside a basket filled with the sorting cards. Ask the children to pick up one card at a time and say what it is e.g. 'fire'. Talk about how firefighters take care of fires. Then ask them to find the matching 'firefighter' mat. Continue playing until all the cards have been sorted. There are black and white pictures on each mat to help prompt children if they aet a bit stuck.

#### Terms of Use

You are permitted to use these resources for your own classroom use. Please direct anyone to my store or website if they wish to have their own copies of these resources. Alternatively you can purchase a multiple user license. You can show sample pictures of my resources on your classroom website or blog if you provide a link to my TPT store or website www.fairypoppins.com Thanks

#### Credits

 $^{\prime}$  Lig thank you to these artists for the use of their graphics. Click on their icons to check out their stores.












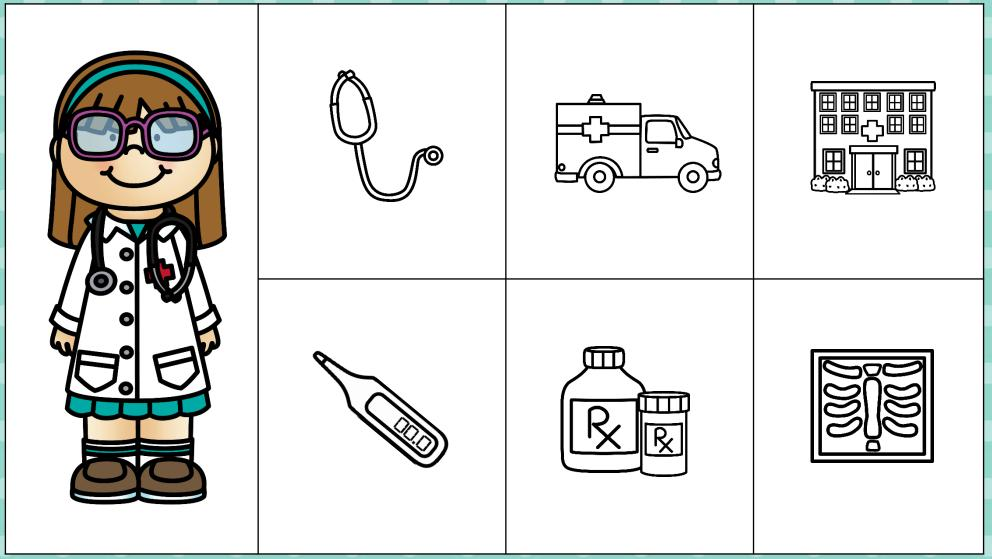


MyCuteGraphics
Fudgy Brownies


# Firefighter




### Doctor




# Dentist



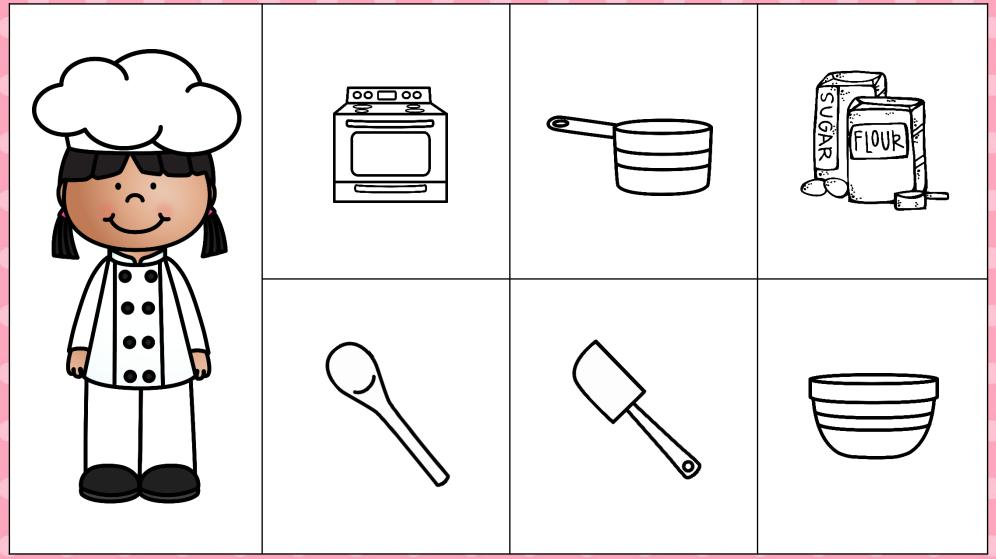
# Police




### Mail Carrier




## Chef




### Construction Worker





#### Vet







© Fairy Poppins









# Firefighter




# Doctor




# Dentist



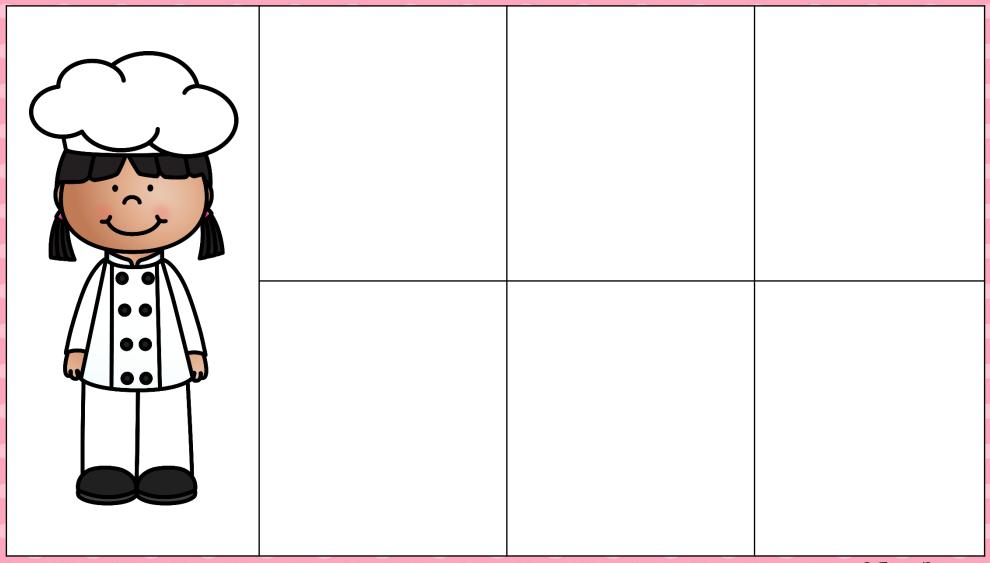
# Police




# Mail Carrier



# Chef



#### Construction Worker



# Vet

