Preschool • Kindergarten

Butterfly Activities



Thanks for choosing these butterfly activities. They're a fun way to help kids develop their fine motor skills.



For more teaching resources and freebies visit my blog: www.fairypoppins.com

Instructions

- Print and laminate the work mats for added durability.
- Choose from the American or Australian spelling version.
- Pom Pom Mats Use tweezers or tongs to match colored pom poms to the mats.
 - Pencil Control Mats Trace the lines with an erasable marker.
 - Pencil Control Worksheet Trace the lines and color in the picture.
 - Cutting Practice Color in the butterfly and then cut it out.

Terms of Use

You are permitted to use these copyrighted resources for your own classroom use. Please direct anyone to my store or website if they wish to have their own copies of these resources. Alternatively you can purchase a multiple user license. You may **not** print this resource or any of my other resources and then resell it. You can show sample pictures of my resources on your classroom website or blog if you provide a link to my TPT store, Instagram (@fairypoppinsdotcom) or website www.fairypoppins.com. Please note these are copyrighted graphics. You may not resell / redistribute / recreate / use or share these graphics or this resources in whole or in part for any reasons. Thanks.

Credits

A big thank you to these talented artists for the use of their graphics.













You may also like these activities... Click on the picture to find out more.













Bb is for butterfly.





Bb is for butterfly.





Bb is for butterfly.

