CVC Words | Magnetic Letters | Write & Wipe **FREE** Kindergarten Gingerbread cvc mats Gingerbread CVC Words © Fairy Poppins Poppins Fairy

Thanks for choosing this gingerbread CVC activity.

For more teaching resources and freebies visit my blog:

www.fairypoppins.com

Instructions

- Print and laminate the resources for added durability. There are a few different styles to choose from. The designs featuring Christmas hats are fun for the festive season. The other design is fun for all year round.
 - There are four cards for each short vowel.
- ♥ How to play Place a picture card on the mat. Sound it out. Spell it on the mat using magnetic letters or an erasable marker. If using magnetic letters, you can place the mats on a cookie sheet to make it more fun.

Terms of Use

You are permitted to use these copyrighted resources for your own classroom use. Please direct anyone to my store or website if they wish to have their own copies of these resources. Alternatively you can purchase a multiple user license. You may **not** print this resource or any of my other resources and then resell it. You can show sample pictures of my resources on your classroom website or blog if you provide a link to my TPT store, Instagram (@fairypoppins.com) or website www.fairypoppins.com. Please note these are copyrighted graphics. You may not resell / redistribute / recreate / use or share these graphics or this resources in whole or in part for any reasons. Thanks.

Credits

A big thank you to these talented artists for the use of their graphics.







Grafos







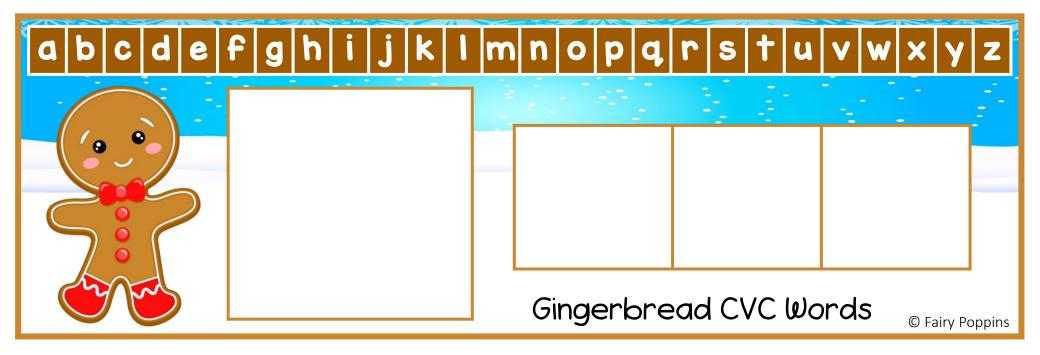


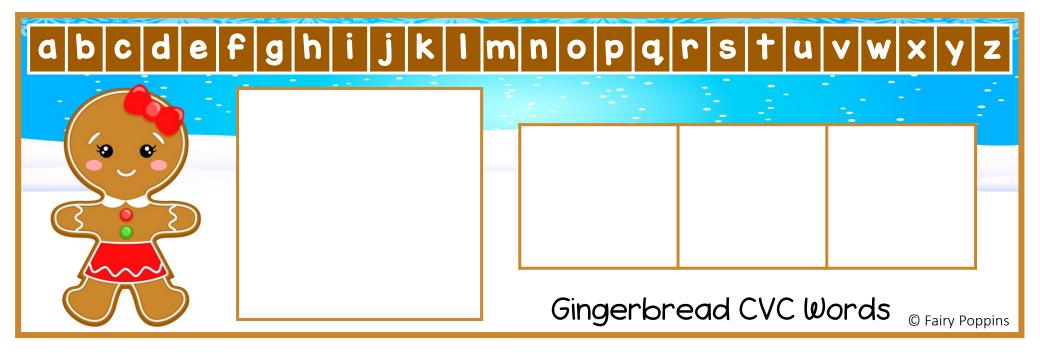
red

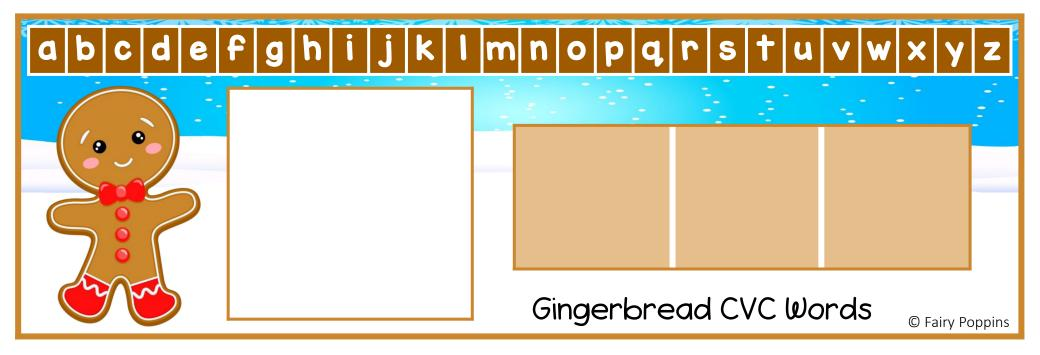
You may also like these activities... Click on the picture to find out more.

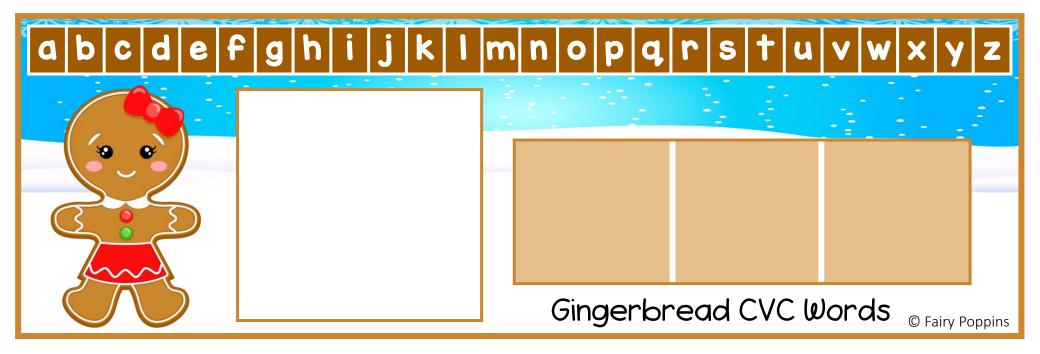














Storage label

Picture Guide	<u>Magnetic Letters</u> a, b, c, d, e, f, g, h, i, l, m, n, ο, p, r, s, t, u, ω		
bag	map	cab	fan
web	bed	net	hen
pin	pig	fin	lip
top	dog	log	rod
hut	mug	sub	sun

